CAPITAL DISTRIBUTION: ANNUALLY

INCEPTION: JANUARY 01, 2007

QV Global Equity Fund

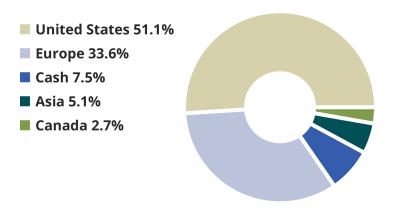
FUND PROFILE AS OF DECEMBER 31, 2023

A diversified portfolio of global companies. Centered on principles of quality and value, the Fund is constructed to exhibit measurably better value, growth, dividend, and credit characteristics than the global market while maintaining broad industry diversification.

Objective - consistent growth with below-average risk

QV Global Equity Fund Composition

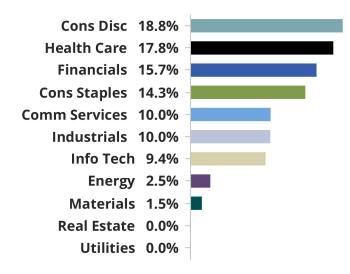
GEOGRAPHIC ALLOCATION



TOP 10 HOLDINGS

CENTENE CORP	4.5%
BANK OZK	3.8%
VERIZON COMMUNICATIONS INC	3.2%
UNILEVER PLC-SPONSORED ADR	3.1%
SAMSUNG ELECTR-GDR REG S	3.1%
ANDRITZ AG	3.1%
JOHNSON & JOHNSON	3.0%
MICRON TECHNOLOGY INC	3.0%
NESTLE SA-SPONS ADR	3.0%
BANK OF AMERICA CORP	2.9%
Total	32.7%

SECTOR DIVERSIFICATION



EQUITY CHARACTERISTICS

_ •	
Number of Holdings	43
3yr Average Turnover	41.5%
Weighted Market Cap (\$B)	\$270.6
Price / Book Ratio	2.4x
Price / Earnings Ratio	15.1x
Dividend Yield	2.5%
Return On Equity (CYM)	16.2%

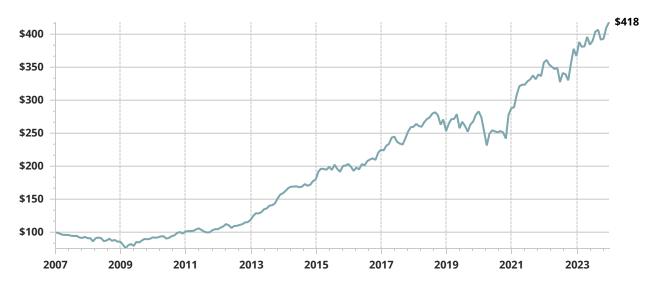
ANNUAL GROSS PERFORMANCE

	2023	2022	2021	2020	2019	2018	2017	2016	2015	2014	2013
QV Global Equity Fund	14.0%	2.7%	24.1%	1.6%	11.7%	-2.5%	15.4%	10.5%	13.0%	12.9%	33.6%

ANNUALIZED GROSS PERFORMANCE

	3 MOS	1 YR	3 YR	5 YR	10 YR	15 YR
QV Global Equity Fund	6.7%	14.0%	13.2%	10.5%	10.1%	11.1%

GROWTH OF \$100 SINCE INCEPTION



Returns stated in Canadian dollars, gross of fees.

PORTFOLIO MANAGER

Mathew Hermary, CFA
Chief Investment Officer



ABOUT QV

QV Investors is an independent asset and wealth management firm focused on principles of quality and value. We provide active investment management for Canadian institutions and high-net-worth individuals.

As whole owners of the business, our team is fully invested in growing clients' capital while minimizing the risk of loss.

SUITE 1008, 222 3RD AVE SW CALGARY, ALBERTA T2P 0B4

403.265.7007 | INFO@QVINVESTORS.COM

WWW.QVINVESTORS.COM